

FOOD STANDARDS SCOTLAND

SIX MONTHLY OUTCOMES REPORT

1st April to 30th September 2020













Scottish Government (SG) Purpose
FSS VISION

To focus on creating a more successful country with opportunities for all of Scotland to flourish through increased wellbeing, and sustainable and inclusive economic growth

To create a food and drink environment in Scotland that benefits, protects and is trusted by consumers

SG Outcomes FSS map to

We are healthy and active

We grow up loved, safe and respected so that we realise our full potential We tackle poverty by sharing opportunities, wealth and power more equally

We have globally competitive, entrepreneurial, inclusive and sustainable economy

We have thriving and innovative businesses, with quality jobs and fair work for everyone

We value, enjoy, protect and enhance our environment

We are open, connected and make a positive contribution internationally

FSS Outcomes

Food is safe

Food is authentic

Consumers have healthier diets

Responsible food businesses flourish

FSS is a trusted organisation

FSS is efficient and effective

What that means for us

Food is safe

Food businesses should not sell food in Scotland which is unsafe.

Scottish consumers understand how to make sure the food they cook and eat won't do them any harm.

Food is authentic

Food businesses meet their responsibility to ensure information provided about food and drink is true.

Scottish consumers can trust the information provided on the food and drink they buy.

Consumers have healthier diets

The Scottish food and drink environment supports a healthy balanced diet.

Scottish consumers are enabled and encouraged to make healthier choices.

Responsible food businesses flourish

Food businesses that meet their responsibility to provide safe and authentic food are supported.

Irresponsible food businesses are held to account

FSS is a trusted organisation

Scottish consumers trust and act upon our advice.

Industry, government and stakeholders listen to our recommendations and advice.

Staff are proud to work for FSS

FSS is efficient and effective

We will do what we say and clearly demonstrate this.

We make the best use of our available resources.

What we invest

- A professional and skilled workforce
- Programme resources to gather science, evidence and information
- Advice, guidance and legislation for food and feed safety, food standards and nutrition.
- Communication (all forms)
- · Partnership and relationship building and maintenance with key stakeholders to help delivery
- Training (staff, local authorities and food and feed business operators)

What we do

- Develop, monitor and provide guidance for food and feed legislation and policies
- Commission and manage research
- Provide risk assessment, risk management and risk communication
- Provide guidance and advice for consumers
- Discuss and collaborate with our stakeholders for delivery
- Support the Scottish food and drink industry
- Develop effective information sharing frameworks with stakeholders and other parts of Government
- Provide improved methods by which consumers or those working within the food, feed and drink sector can report or provide information to us

Who we reach and work with

- Consumers
- · Government in Scotland, UK and across the EU and worldwide
- Local Authorities
- Food, feed and drink industry
- Health professionals
- Educators
- Academics and researchers
- Consumer groups and charities e.g. Which, Cancer Research UK
- Media
- · International bodies e.g. WHO, EFSA

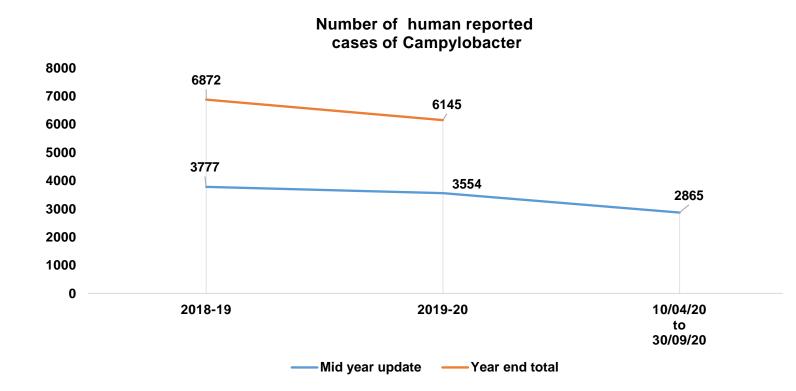
FOOD IS SAFE

What does this mean?

- Food placed on the market is compliant with food safety legislation;
- Wherever appropriate, food is supplied with accurate instructions to ensure safe storage and handling;
 and
- Consumers understand the risks and how to protect themselves and those for whom they prepare food from foodborne illness.

The FSS Board receives further detailed information on progress under this outcome through the FSS annual report, quarterly performance reporting (including indicators of operational, audit, HR, and health and safety performance), the consumer tracker report, and quarterly and annual incidents reports and regular updates on specific projects and strategies e.g. shellfish review and Campylobacter strategy.

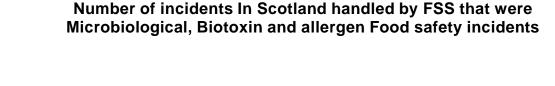
Campylobacter data (see note 1 page 23)

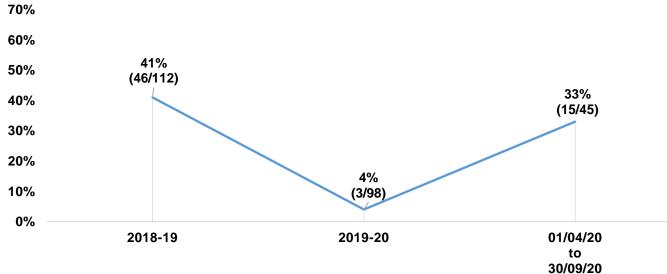


^{**}Midyear update reports a provisional six-month total

Annual incident data (see note 2 page 23)

From April 2020 to September 2020 FSS handled 45 incidents, including 6 which were led by FSA but where a Scottish contribution was required. 7 of the 45 incidents were related to allergens all of which were FSS led.

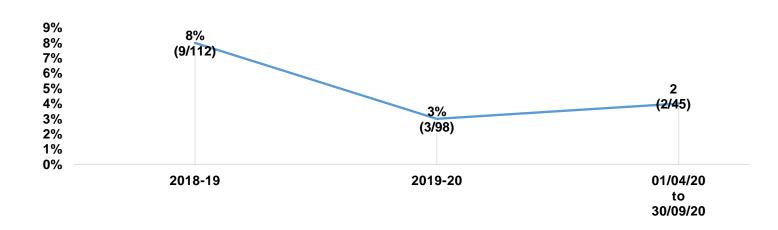




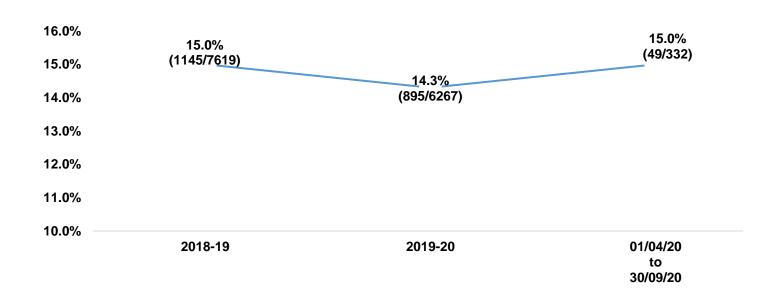
From 2016/17 FSS changed its reporting protocol for shellfish biotoxin incidents: from that date biotoxin positive sampling results were recorded only if the product had gone on to the market, and therefore there is a marked reduction in recorded incidents from 2016/17 onward.

Annual incident data (see note 2 page 23)

Number and percentage of incidents In Scotland where food businesses had poor or Insufficient food safety controls



PERCENTAGE OF UNSATISFACTORY SAMPLES (TOTAL NUMBER OF FOOD SAMPLES BRACKETS) TESTED BY LOCAL AUTHORITIES FOR FOOD SAFETY

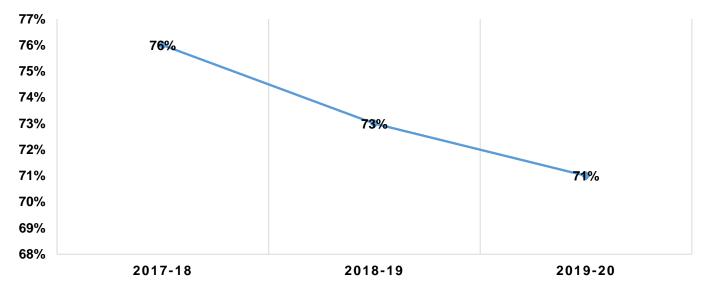


**Scottish Food Sampling Database (SFSD) data (see note 3 page 23)

The covid pandemic has led to fewer samples being carried out between March 2020 - September 2020 and therefore the reported figure is not reflective of a typical 6-month reporting period.

FSS Consumer Tracking Survey data (see note 4 page 24)

PERCENTAGE OF CONSUMERS AWARE OF FSS REMIT TO ENSURE THAT FOOD IN SCOTLAND IS SAFE TO EAT*



*Measure taken form FSS bi-Annual consumer tracking survey (see note 4)

8

FOOD IS AUTHENTIC

What does this mean?

 Food is of the nature, substance and quality as described by the supplier; and consumers have confidence that food information is accurate and clear.

The FSS Board receives further detailed information on progress on this outcome through the FSS annual report, the quarterly performance reporting (including indicators of operational, audit, HR, and health and safety performance), the annual UK food surveillance report, the consumer tracker report, quarterly and annual incidents report and regular updates on specific projects and strategies e.g. FSS Food surveillance strategy.

Annual incident data (see note 2 page 23)

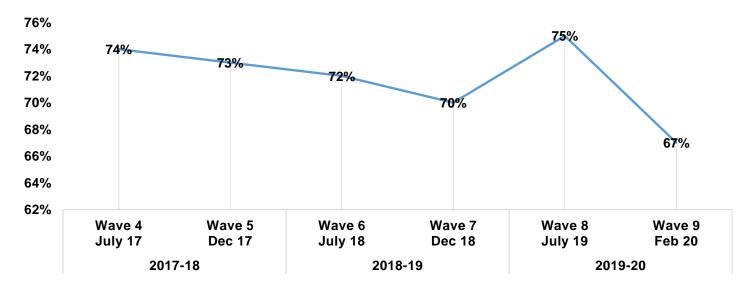
Number and percentage of incidents related to food fraud

2 (2/52) 2 (0/134) 0 (0/134) 0 2018-19 2019-20 01/04/20 to 30/09/20

The threat to industry and consumers in Scotland takes many forms and varies from low level criminality to complex fraud across supply chains. As part of tackling food crime there are three key lines of defence to make sure that food is both safe and authentic.

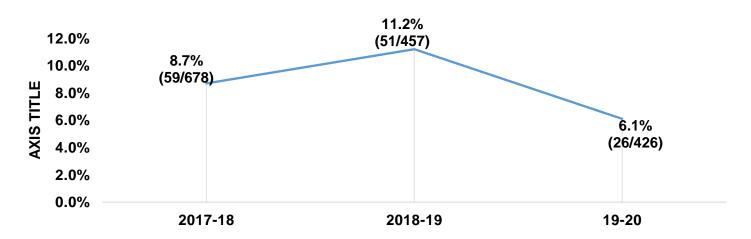
- Food businesses and industry
- Consumers
- · Regulators and law enforcement

Percentage of consumers who are concerned that food is not what it says on the label*



*Measure taken form FSS bi-Annual consumer tracking survey (see note 4)
This measure was not asked during wave 10

Percentage and number of samples (total number of food samples brackets) tested by local authorities for food authenticity and recorded on the Scottish food sampling data base as unsatisfactory*



FSS consumer tracking survey data (see note 4 page 23)

CONSUMERS HAVE HEALTHIER DIETS

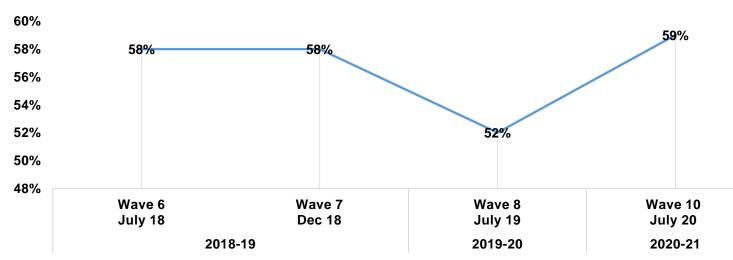
What does this mean?

 Dietary choices of the Scottish population change towards meeting the recommended dietary balance and the Scottish Dietary Goals (SDGs).

The FSS Board receives further detailed information on progress on this outcome through the FSS annual report, the consumer tracker report, the annual Diet and Nutrition report and regular updates on specific projects and strategies e.g. Folic Acid

FSS consumer tracking survey data (see note 4 page 23)

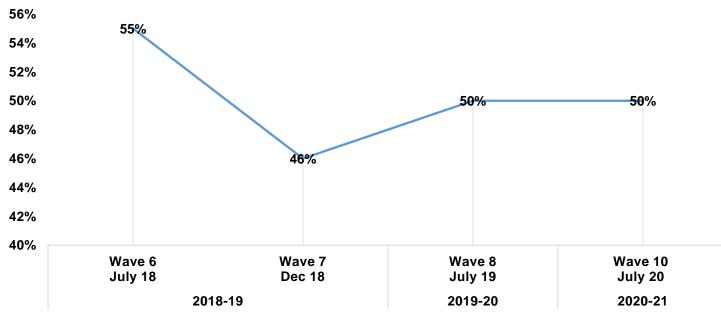
Percentage of consumers who know that they need to do something to eat more healthily



^{*}Measure taken form FSS bi-Annual consumer tracking survey (see note 4)

This measure was not asked during wave 9

Percentage of parents who are concerned about the types of food that their children are eating



*Measure taken form FSS bi-Annual consumer tracking survey (see note 4)

This measure was not asked during wave 9

RESPONSIBLE FOOD BUSINESSES FLOURISH

What does this mean?

Foodbusinesses that operate responsibly and do things that benefit consumers' interests benefit from risk-based and proportionate regulation that enables them to flourish, whilst effective and dissuasive action is taken with those businesses who do not step up to their responsibilities to consumers.

The FSS Board receives further information on progress on this outcome through the FSS annual report, the quarterly performance reporting (including indicators of operational, audit, HR, and health and safety performance), the annual UK food surveillance report, the consumer tracker report, quarterly and annual Incidents report and regular updates on specific projects and strategies e.g. Food Hygiene information scheme and the Scottish National Database project.



^{*} year 1-3 annual figure displayed, year 4 and 5 displays 6 monthly figures

Written Warnings

Enforcement notices have not been reported in for the period April 2020 – September 2020 due to Covid 19 related capacity issues.

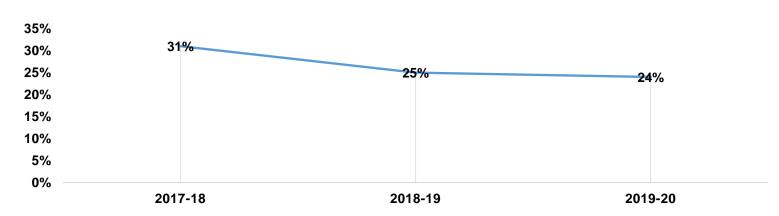
NUMBER OF FORMAL ENFORCEMENT NOTICES ISSUED TO FSS APPROVED ESTABLISHMENTS



Formal enforcement notices

Enforcement notices have not been reported in for the period April 2020 – September 2020 due to Covid 19 related capacity issues.

Percentage of consumers who have used a Food Hygiene Information Scheme to check hygiene standards

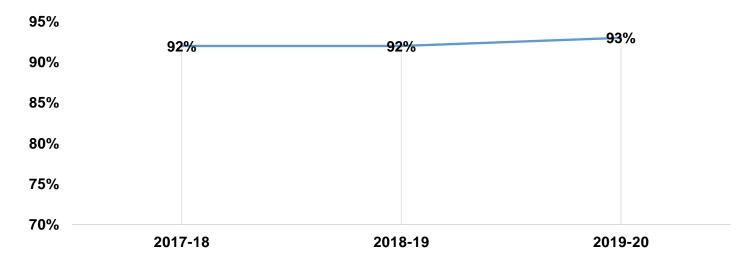


*Measure taken form FSS bi-Annual consumer tracking survey (see note 4)

There were 16,243 visits to the <u>FHIS search page</u>, a 13% decrease on the previous period, and 112,158 searches which was a decrease of 25%. This decrease could be attributed to the closure of food businesses and lockdown due to Coronavirus

Food Hygiene information Scheme (FHIS) (see note 5 page 24)

Percentage passes for Food Hygiene Information Scheme (FHIS) listed businesses



Figures recorded on annual basis

FSS IS A TRUSTED ORGANISATION

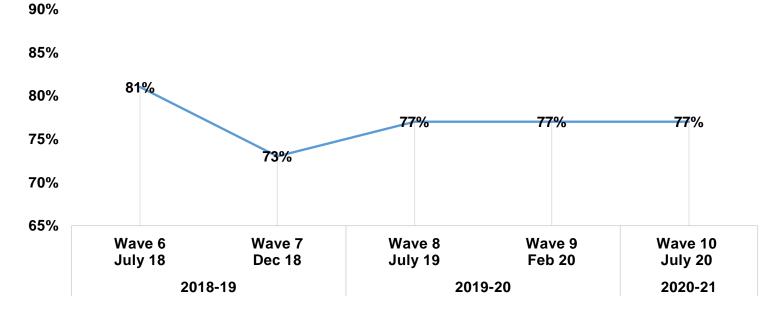
What does this mean?

 Consumers in Scotland are aware of FSS and trust it to put them first in relation to food safety, food standards and healthy eating. FSS understands the other interests of consumers in relation to food, and leverages influence where appropriate to benefit consumers.

The FSS Board receives further information on progress on this outcome through the FSS annual report, the consumer tracker report, and regular updates on specific projects and strategies e.g. FSS food safety and healthy eating campaigns.

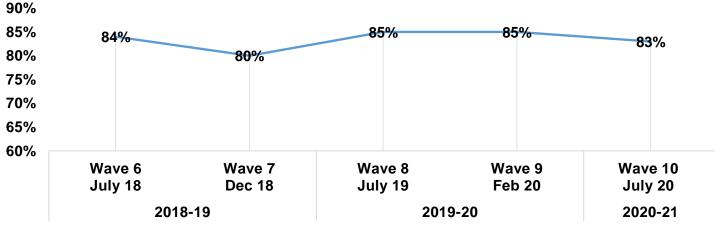
FSS consumer tracking survey data (see note 4 page 23)

Percentage of consumers who are aware of FSS and trust FSS to do its job



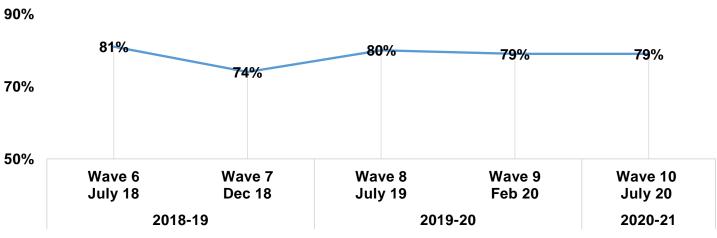
^{*}Measure taken form FSS bi-Annual consumer tracking survey (see note 4)

Percentage of consumers who have FSS as 'Excellent, 'Very good' or 'good' to the statement 'being the experts when it comes to food safety'



*Measure taken form FSS bi-Annual consumer tracking survey (see note 4)

Percentage of consumers who have FSS as 'Excellent, 'Very good' or 'good' to the statement 'having the necessary expertise to help people in Scotland eat healthily



*Measure taken form FSS bi-Annual consumer tracking survey (see note 4)

FSS IS EFFICIENT AND EFFECTIVE

What does this mean?

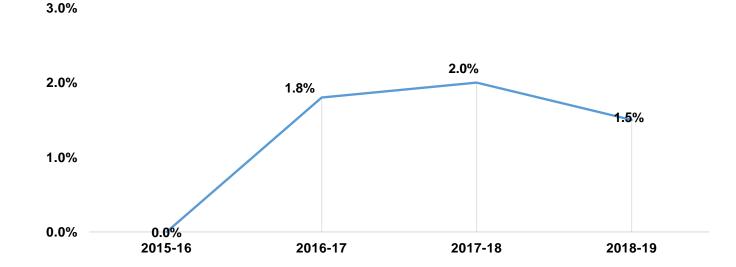
We are an organisation of well-motivated and appropriately skilled people committed to carrying out all our duties in a responsible way. Our resources are focused on doing the right things and doing them in ways that are most effective for achieving our objectives.

The FSS Board receives further information on progress on this outcome through the FSS annual report, the quarterly performance reporting (including indicators of operational, audit, HR, and health and safety performance), the quarterly finance report and regular updates on specific projects and strategies e.g. reports to the Audit and Risk Committee.

Efficiency Savings

There are currently no identified savings beyond the 2018-19 reporting period. Recording of this measure has been placed on hold following our Annual Audit Report and recommendations surrounding Best Value guidance.

Percentage efficiency savings Target - 3% to be reinvested

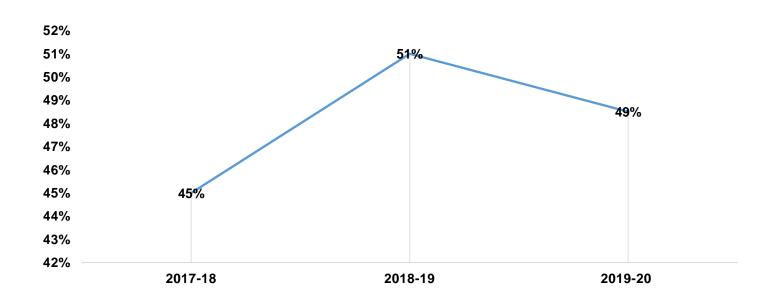


Figures not recorded beyond 2018-19 reporting year

Human Resource (HR) statistics (see note 6)

FSS has 49% female staff compared with the civil service average of 54% and the Scottish Government average of 53%. The Meat Hygiene & Veterinarian profession in FSS has historically been male dominated. The TUPE exercise in 2019 brought more Veterinarian services within FSS, and the female staff percentage has increased from 8% last year to 29% in 2019-2020 within Meat Hygiene Inspectors (MHIs) and Official Veterinarians (OVs) segment of FSS.

Percentage of female staff in FSS



Employee engagement index from the Civil Service Survey

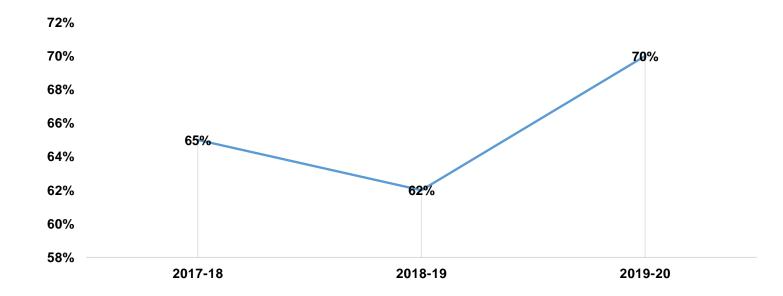


Chart 1

PERCENTAGE OF ANNUAL FSS BUDGET 2019-20

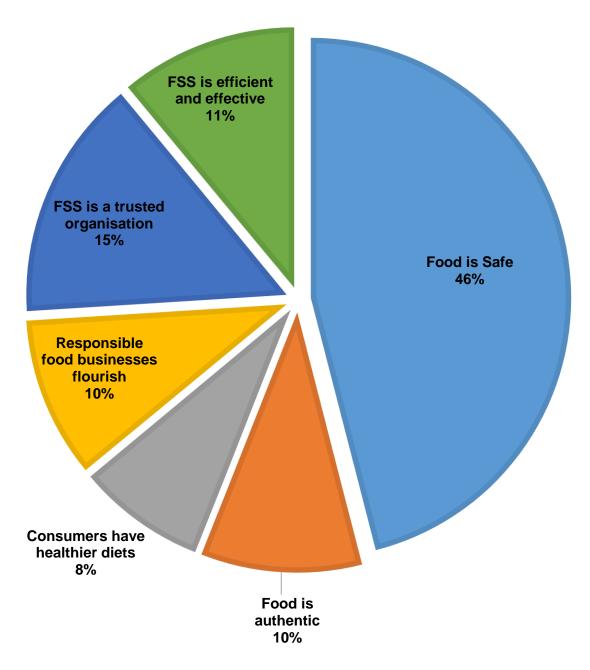
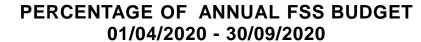
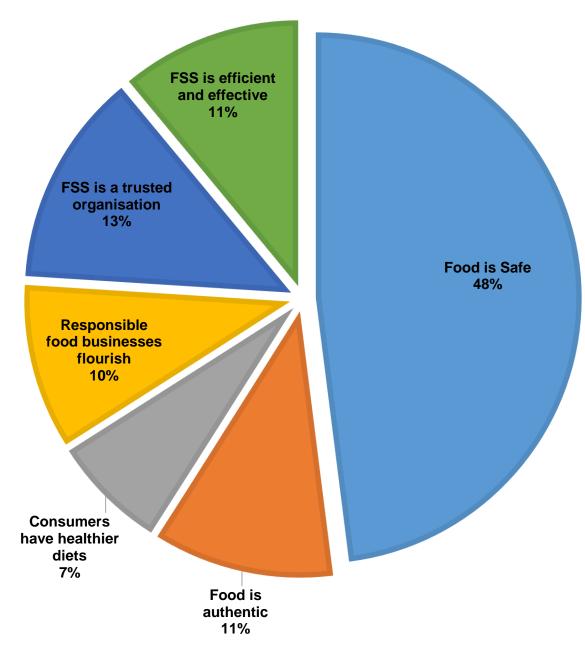


Chart 2





Explanatory Notes

- 1. The data provided from Health Protection Scotland (HPS) is of annual positive laboratory reports of Campylobacter in Scotland. The annual number of outbreaks of Infectious Intestinal Disease (IID) in Scotland is also collected by HPS through the surveillance of all general outbreaks of infectious intestinal disease in Scotland. This data is used to inform public health policy and supports FSS in monitoring trends in the incidence of IID and targeting interventions.
- 2. A food incident is where concerns about actual or suspected threats to the safety or quality of food require intervention to protect consumers. FSS leads on the Government response to food incidents in Scotland and provides food businesses with advice on how to report, respond to, and prevent an incident, as well as carrying out monitoring and planning work.
- 3. Samples are defined as unsatisfactory if they breach legislative standards or guideline values. Unsatisfactory results relate to samples which have failed for a wide range of criteria including those which could present a potential food safety risk, as well as those which are indicative of a failure in the food production process
 - This report provides a six-monthly figure for 01/04/2020 and 30/09/2020. Comparing these figures to the previous 6 months won't provide an accurate trend as sampling changes throughout the year with higher sampling rates during certain months for one year but not necessarily during the same period in the following year. Sampling rates are dependent on LA staff availability, and they will target sampling according to different priorities each year depending on the priorities which means the failure rate will vary year on year.
- 4. The Food in Scotland Consumer Tracking Survey monitors Scotland's attitudes, behaviours' and knowledge in relation to food. The survey is undertaken bi-annually by an independent research agency, Jump Research, and comprises a set of consistent questions at each wave on the FSS brand with two alternating modules: (1) food safety and authenticity and (2) diet and nutrition, and a topical question module. 1000 adults aged 16+ in Scotland were interviewed. Each wave uses an online self-completion approach to interview a representative sample of adults in Scotland ensuring comparability over time.

Between 8 and 15 December 2015 for wave one.

Between 28 June and 6 July 2016 for wave two.

Between 8 and 21 December 2016 for wave three.

Between 19 June and 4 July 2017 for wave four.

Between 7 and 20 December 2017 for wave five.

Between 18 June and 5 July 2018 for wave six.

Between 7 and 20 December 2018 for wave seven.

Between 9 and 19 July 2019 for wave eight.

Between 24 January and 2 February 2020 for wave nine

Between 3 and 17 July 2020 for wave 10

Please note that a different agency - Kantar TNS - undertook Waves 1-6.

5. The Food Hygiene Information scheme applies to all food outlets that supply food to consumers. Each food outlet is asked to display a certificate (and/or sticker). FSS gathers reported information on usage of the scheme via our consumer tracking survey (see note 4), but also gathers information on actual webpage views and searches, and this is provided for comparison. The Human Resource Statistics are reported as on 30th September 20. The composition of FSS staff by gender is to provide greater context as to how our workforce is represented. Food Standards Scotland is committed to equality of opportunity for all, and we want everyone who works here to be treated fairly and consistently. We value diversity in our workforce; it brings a range of talents and different perspectives to our work, and rightly should reflect the diversity of our customers.